creativebug

HOLIDAY 2019

LIBRARY PROGRAMMING GUIDE

creativebug

The holiday season is the perfect time to share your creativity with friends and family. Whether making a gingerbread house with little ones, knitting a gift for a friend, or making something to decorate your home, these next few months we have classes that will instruct and inspire you through the busiest time of year.

Remember... You're more creative than you think!

SEWING CLASSES	3	ART AND ILLUSTRATION	9
KNITTING AND CROCHET	4	PAPER CRAFT	10
QUILTING AND HANDIWORK	5	KIDS CRAFTS	11
CRICUT CRAFTS	7	LIVE SHOOTS	16
FOOD	8	PATTERN LIBRARY	17



Drawstring Bags with Ashley Nickels

https://www.creativebug.com/classseries/single/sewing-drawstring-bags

Skill level: Beginner **Video duration:** 38 min

Materials:

- 1 or 2 fat quarters or 2 matching rectangles of fabric (1 fat quarter makes a $10'' \times 12''$ bag; 2 fat quarters makes a $14\frac{1}{2}'' \times 17\frac{1}{2}''$ bag)
- Cutting mat
- Rotary cutter
- Ruler
- Ribbon or 1½" selvedge strip that is cut lengthwise to double the width of your bag, plus 4 inches (if using for drawstring)
- Loop turner (to string drawstring through bag)
- Iron and ironing surface
- Sewing machine with presser foot
- Coordinating thread
- Scissors
- Snips
- Pins



Sew Modern Christmas Stockings with Liana Allday

https://www.creativebug.com/classseries/ single/sew-modern-christmas-stockings

Skill level: Beginner **Video duration:** 17 min

- 1 yard print fabric
- 1 yard neutral linen fabric
- Thread to match linen
- 8" of $\frac{1}{2}$ "-wide ribbon or leather
- Leather needle (only if sewing leather strap)
- Seam ripper
- Chalk
- Pins
- Fabric shears
- Snips
- Sewing machine
- Iron and ironing board
- * Includes pattern PDF



Knitted Mug Cozy with Liana Allday

https://www.creativebug.com/classseries/single/knitted-mug-cozy

Skill level: Intermediate **Video duration:** 22 min

Materials:

- 1 ball each of Lion's Pride Woolspun in Red (113), Fisherman (098), and either Oxford Grey (150) or Avocado (173)
- Size US 10 knitting needles
- Size I crochet hook
- Yarn needle
- Scissors
- Sewing needle and thread
- ½" button
- * Includes pattern PDF



Holiday Mitten Garland with Maggie Pace

https://www.creativebug.com/classseries/single/holiday-mitten-garland

Skill level: Intermediate **Video duration:** 46 min

- 100% worsted weight wool in two colors
- Size 4 straight needles
- Size 5 needles
- Two stitch markers
- Yarn needle
- Stitch holder or waste yarn
- Buttons
- Thread
- Regular sewing needle
- Scissors
- * Includes pattern PDF




Hand Sewn Felt Advent Calendar with Kata Golda

https://www.creativebug.com/classseries/single/felt-advent-calendar

Skill level: Beginner **Video duration:** 35 min

- Wool felt in dark green, light green, yellow, white, oatmeal, light brown, golden brown, and dark brown
- Embroidery floss
- Thread
- Hand sewing needle
- Glue stick
- Eraser
- Pen
- Fabric scissors
- Embroidery scissors
- Paper scissors
- Safety pins
- Templates
- * Includes pattern PDF





Embroidered Heirloom Napkins with Rebecca Ringquist

https://www.creativebug.com/classseries/ single/embroidered-heirloom-napkins

Skill level: Advanced (must have embroidery knowledge/experience)

Video duration: 16 min

Materials:

- Cotton or linen napkins
- Gel pen
- Ноор
- Flower thread or embroidery floss
- Embroidery needles
- Beeswax
- Thimble or rubber paper sorter
- Scissors
- Iron and ironing board



Embroidered Photo Ornament with Rebecca Ringquist

https://www.creativebug.com/classseries/single/embroidered-photo-ornament

Skill level: Advanced **Video duration:** 32 min

- Cotton or linen fabric
- 3" and 5" wooden embroidery hoops
- Embroidery needle
- Embroidery floss
- Sulky Solvy
- Scissors and pinking shears (optional)
- PVA glue or white glue and glue brush
- Masking tape
- Decorative ribbon
- Black and white photocopy of photo
- Tracing paper
- Fine point marker
- Pencil





Cricut Crafts: DIY Gift Bags with Lia Griffith

https://www.creativebug.com/classseries/single/cricut-crafts-diy-gift-bags

Skill level: Beginner **Video duration:** 7 min

Materials:

- Cricut Explore cutting machine
- Cricut light-grip mat (blue)
- Cricut scoring tool
- Cricut spatula tool (optional)
- Computer
- Two-sided 12" x 12" printed cardstock for each gift bag
- Scissors
- Ribbon
- Hot glue gun
- Get the project design file on **Cricut.com**


Cricut Crafts: Felt Christmas Stocking with Amber of Damask Love

https://www.creativebug.com/classseries/ single/cricut-crafts-felt-christmas-stocking

Skill level: Intermediate **Video duration:** 13 min

- 12" x 24" felt sheets in white and pink
- 12" x 12" accent sheets in hot pink, aqua, and two shades of green
- White iron-on vinyl
- Sewing machine
- Bright pink thread
- Felt glue
- Scissors
- Cricut Easy Press or iron and ironing surface
- Cricut Maker
- 12" x 24" Fabric Cutting Cricut Mat
- Get the project design file on **Cricut.com**





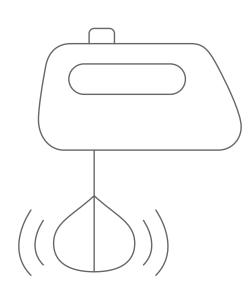


The Wilton Method: Colorful Dipped Cookies and Pretzels with Wilton

https://www.creativebug.com/classseries/ single/the-wilton-method-colorful-dippedcookies-and-pretzels

Skill level: Beginner **Video duration:** 6 min

- Melting pot (optional)
- Candy Melts in color of choice and white
- Decorating bags
- Cookies/Pretzel rods
- Cooling grid and pan
- Parchment Paper
- Dipping Containers
- Spatula for stirring
- Cakeboard or cookie pan with parchment paper
- Wilton E-Z thin or vegetable oil for obtaining right consistency
- Microwave
- Scissors





How to Make Watercolor Cards with Courtney Cerruti

https://www.creativebug.com/classseries/single/how-to-make-watercolor-holiday-cards

Skill level: Beginner **Video duration:** 23 min

- $8\frac{1}{2}$ " x 11" sheets of watercolor paper
- $8\frac{1}{2}$ " x 11" sheets of cardstock or pre-made blank cards
- $8\frac{1}{2}$ " x 11" sheets of decorative paper (if mounting photos or using for envelope liner)
- $8\frac{1}{2}$ " x 11" sheets of photocopy paper (if using photos or making an envelope liner)
- Envelopes
- Photos (optional)
- Double-sided tape
- Scissors



- Glue stick
- Pencil
- Ruler
- Stencil (Courtney uses a Mylar stencil featuring a bird motif)
- Repositionable spray mount adhesive
- Watercolor paints in a variety of colors
- Watercolor paintbrushes
- Jar of water
- Paper towels
- Photocopier if adding personalized photos

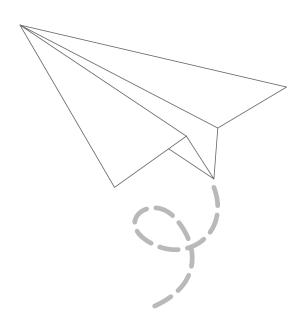


How to Fold a Paper Gift Box with Liana Allday

https://www.creativebug.com/classseries/single/how-to-fold-a-paper-box

Skill level: Beginner **Video duration:** 13 min

- High quality giftwrap or mid-weight decorative paper (Liana uses one 19" x 27" sheet to make a 5" box)
- Clear gridded ruler
- Rotary cutter
- Bone folder
- Glue stick or washi tape (optional)





Doodled Gift Toppers and Ornaments with Courtney Cerruti

https://www.creativebug.com/classseries/ single/doodled-ornaments-and-gifttoppers

Skill level: Beginner Video duration: 9 min

Materials:

- Moonlight Gellyroll packet of pens
- Paint markers (Courtney uses Recollections Ribbon Metallic Paint Pens)
- Pack of jumbo wooden shapes
- Metallic thread or 1/8" ribbon
- Scissors
- Hammer and nail
- Wooden plaque for hammering




Felt Mistletoe Liveshoot with Courtney Cerruti

https://www.creativebug.com/classseries/ single/felt-mistletoe-12-5-17

Skill level: Kids Intermediate

Video duration: 21 min

- Felt Craft sheets
- Sharp scissors
- Small white pompoms
- Hot glue gun or tacky glue





Daily Ornament Challenge with Creativebug

https://www.creativebug.com/classseries/single/daily-ornament-challenge





DAY 1 - PIPE CLEANER SNOWFLAKES

Skill level: Beginner **Video duration:** 5 min

Materials:

- Pipe cleaners

- Scisscors

DAY 5 - TOILET PAPER TUBE

OWL ORNAMENT

Skill level: Beginner (requires adult help

for cutting)

Video duration: 8 min

Materials:

- Toilet paper tube

- Acrylic paint

- Paint brushs

- Posca paint pens



DAY 6 - CLOTHESPIN FAIRIES

Skill level: Intermediate **Video duration:** 13 min

Materials:

- Wooden peg pins (clothespins)

- Acrylic paint and brushes

- Micron pens

- Yarn or roving

- Bits of trim and fabric

- Tacky glue



Stamped and Embossed Gift Tags with Courtney Cerruti

https://www.creativebug.com/classseries/ single/stamped-and-embossed-christmasgift-tags


Skill level: Kids Intermediate

Video duration: 6 min

Materials:

- Paper gift tags

- Rubber stamps
- Pigment-based stamp ink in colors of your choice
- Embossing powder
- Embossing gun
- Ribbon or twine
- Baby wipes
- Scissors
- Scrap paper





Check out all of our kids classes for the holiday season by navigating to Kids Classes > Holiday & Party.













These more informal live classes make great content for adapting to all skill levels and ages. The instructor answers questions live in the recording and the overall look and feel is more casual and carefree. Materials are flexible depending on amount of people participating and skill level.



Holiday Card Display with Courtney Cerruti

https://www.creativebug.com/ classseries/single/make-a-holiday-carddisplay-12-20-16

Skill level: Kids Intermediate **Video duration:** 9 min



Paper Village with Courtney Cerruti

https://www.creativebug.com/classseries/single/paper-holiday-village-12-13-18

Skill level: Beginner or Kids Intermediate

Video duration: 19 min

Have you check out Creativebug's Knit & Crochet Pattern Library, where you can browse a curated collection of downloadable PDFs? Every pattern here is free for Creativebug library patrons. This collection is full of stitching inspiration, with new downloadable patterns added every season.

